

## SJ5FX Ductile Iron Free Float Steam Trap

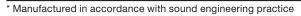
#### **Features**

Reliable and durable steam trap with tight shut-off for use on small to medium process equipment. Models for horizontal or vertical piping installation.

- 1. Self-modulating free float provides continuous, smooth, low velocity condensate discharge as process loads vary.
- 2. Precision-ground float, constant water seal and three-point seating design ensure a steam-tight seal, even under no-load conditions.
- 3. Thermostatic capsule (X-element) with "fail open" feature vents air automatically until close-to-steam temperature.
- Built-in screen with large surface area ensures extended trouble-free operation.
- Easy, inline access to internal parts simplifies cleaning and reduces maintenance costs.

### Pressure Equipment Directive (PED)

Classification according to PED 2014/68/EU, fluid group 2							
	Size	Category	CE Marking				
	DN 20, DN 25	-*	Art. 4, Sec. 3 (sound engineering practice),				





#### **Specifications**

Model	SJ5FNX	SJ5FVX		
Installation	Horizontal	Vertical		
Connection	Flanged			
Size	DN 20, 25			
Orifice No.	2, 5, 9, 14, 22			
Maximum Operating Pressure (barg) PMO	2, 5, 9, 14, 22			
Maximum Differential Pressure (bar) ΔPMX	2, 5, 9, 14, 22			
Maximum Operating Temperature (°C) TMO	220			
Subcooling of X-element Fill (°C)	up to 6			
Type of X-element	C6			

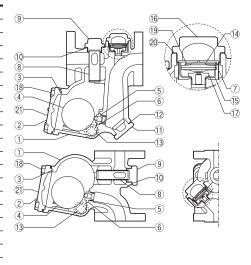
PRESSURE SHELL DESIGN CONDITIONS (NOT OPERATING CONDITIONS): Maximum Allowable Pressure (barg) PMA: 22
Maximum Allowable Temperature (°C) TMA: 220

1 bar = 0.1 MPa

CAUTION

To avoid abnormal operation, accidents or serious injury, DO NOT use this product outside of the specification range. Local regulations may restrict the use of this product to below the conditions quoted.

No.	Description		Material	DIN*	ASTM/AISI*
1	Body		Ductile Cast Iron GGG40.3	0.7043	A395
2	Cover		Ductile Cast Iron GGG40.3	0.7043	A395
3 <sup>MR</sup>	Cover Gasket		Fluorine Resin PTFE	PTFE	PTFE
<b>4</b> F	Float		Stainless Steel SUS316L	1.4404	AISI316L
(5)R	Orifice		_	_	_
6 <sup>MR</sup>	Orifice Gasket		Fluorine Resin PTFE	PTFE	PTFE
(7)R	Air Vent Screen		Stainless Steel SUS304	1.4301	AISI304
<b>8</b> R	Main Screen		Stainless Steel SUS430	1.4016	AISI430
<u> </u>	9 Screen Holder	SJ5FNX	Cast Stainless Steel A351 Gr.CF8	1.4312	_
9)		SJ5FVX	Cast Stainless Steel A743 Gr.CA40	1.4027	_
10 <sup>MR</sup>	Screen Holder G	asket	Soft Iron SUYP	1.1121	AISI1010
11)	Orifice Plug (SJ5FNX)		Cast Stainless Steel A351 Gr.CF8	1.4312	_
12 <sup>MR</sup>	Orifice Plug Gasket (SJ5FNX)		Soft Iron SUYP	1.1121	AISI1010
13)	Drain Plug		Carbon Steel SS400	1.0037	A6
(14)R	X-element		Stainless Steel	_	_
(15)R	X-element Guide		Stainless Steel SUS304	1.4301	AISI304
16	X-element Cover		Cast Stainless Steel A351 Gr.CF8	1.4312	_
(17)R	Air Vent Valve Se	at	Stainless Steel SUS420F	1.4028	AISI420F
18)	Cover Bolt		Carbon Steel S45C	1.0503	AISI1045
(19)R	Spring Clip		Stainless Steel SUS304	1.4301	AISI304
20 <sup>MR</sup>	Element Cover G	asket	Fluorine Resin PTFE	PTFE	PTFE
(21)	Namenlate		Stainless Steel SUS304	1.4301	AISI304

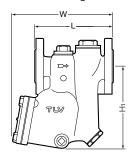


Replacement kits available: (M) maintenance parts, (R) repair parts, (F) float

<sup>\*</sup> Equivalent materials

#### **Dimensions**

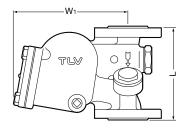
#### SJ5FNX Flanged

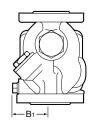




SJ5FNX Flanged (mm						
DN	L DIN EN 1092-2 PN25/40	H₁	W	В	Weight (kg)	
20	150	170	196	115	8.0	
25	160	170	203		8.4	

#### ● SJ5FVX Flanged

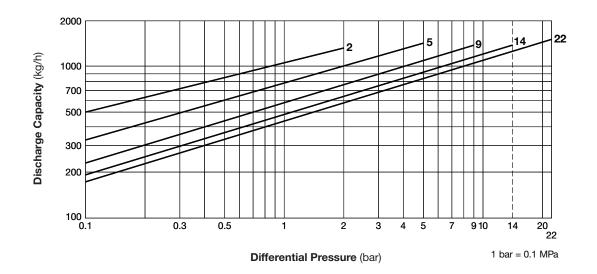




# L Weight (kg) DN DIN EN 1092-2 W1 B1 Weight (kg) 20 150 7.3 70 7.3

7.8

#### **Discharge Capacity**



25

160

- 1. Line numbers within the graph refer to orifice numbers.
- 2. Differential pressure is the difference between the inlet and outlet pressure of the trap.
- 3. Capacities are based on continuous discharge of condensate 6 °C below saturated steam temperature.
- 4. Recommended safety factor: at least 1.5.



DO NOT use this product under conditions that exceed maximum differential pressure, as condensate backup will occur!